Hawai'i Heals Together

Secondary Trauma After a Community Disaster



Presented by Casey Kilohi Park



DEFINITIONS

Secondary Trauma

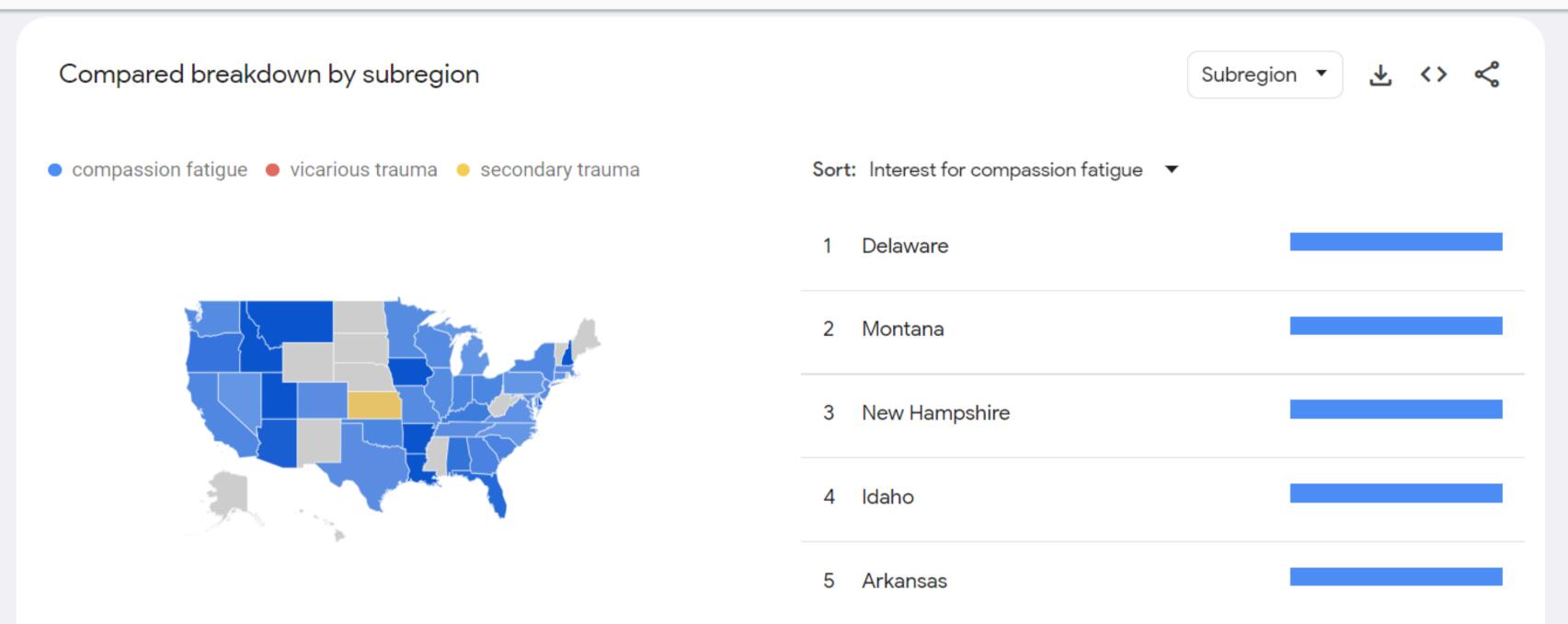
The emotional duress that results when an individual hears about the firsthand trauma experiences of another.

Compassion Fatigue

The convergence of secondary traumatic stress and cumulative burnout, a state of physical and mental exhaustion caused by a depleted ability to cope with one's everyday environment.

Vicarious Trauma


An occupational hazard in trauma workers referring to a shift in worldview, especially around ideas of justice and safety.



Showing 1-5 of 39 subregions >

Color intensity represents percentage of searches LEARN MORE


COLLECTIVE TRAUMA



An event or series of events that impact not only one person but also a group of identified or targeted people. Collective trauma usually refers to traumas rooted in oppression or discrimination toward a minority group by a dominant group, in contrast to interpersonal trauma. However, the term, collective trauma, is sometimes used to include environmental disasters, violence (e.g., school shootings), and pandemics that affect people across different communities (APA, 2024).

COLLECTIVE TRAUMA


- Racially motivated police killings of Black Americans had a detrimental effect on the mental health of Black Americans in the surrounding communities. Notably, this effect was not recorded in White Americans in surrounding communities (Bor et al., 2018).
- "Close to home" effect





MEDIA & TRAUMA


- Increased media exposure of collective trauma event associated with increases in psychological distress, functional impairment, and worry about the event. History of mental illness increases risk (Thompson et al., 2017).
- High frequency and graphic nature of media negatively impacted mental health and functioning (Holman et al., 2019).
- Heightened media exposure can create a cascading trauma effect: Increased worry, increased likelihood of heightened media use in future, heightened risk of PTS and stress (Thompson et al., 2019).



MEDIA CHANNELS



Non-visual, least engaging



Visual, mass audience



Personalized, most engaging

MAUI WILDFIRES



- 100+ lives lost
- 2,200+ structures destroyed
- Increased health risks in survivors
- Loss of housing and employment



Matthew Thayer / Associated Press



TRAUMA FACTORS ON MAUI



Existing traumas in affected population



Event specifically related to historical/ongoing traumas



"Close to home" factor



Increased media use



Media guilt

RESOURCES





MAUI NUI STRÜNG






Healing Hawai'i starts with Healing You


Discover how to balance taking care of one another with taking care of ourselves

MESSAGING CONSIDERATIONS



- Avoid mentioning any specific traumatic event.
- Low awareness.
- Beware of retraumatization avoid the word "trauma", graphic imagery, or references to specific traumatic events.
- Ensure we aren't telling people they are all traumatized.





ADVERTISEMENTS



























ORGANIC SOCIAL











RESULTS

- ~7,000 unique visitors in Hawai'i
- 18.28% engagement rate
- Treatment Resources 2nd most popular page
- Most outbound clicks to HIDOH and SAMHSA

	City - +	↓ Users	New users	Engaged sessions	Engagement rate
		7,454 100% of total	7,477 100% of total	1,485 100% of total	18.28% Avg 0%
1	Honolulu	3,052	3,032	637	19.38%
2	(not set)	461	456	67	13.37%
3	Hilo	238	235	48	18.75%
4	Waipahu	219	218	34	14.41%
5	Ewa Beach	198	195	42	20.1%
6	Kaneohe	189	189	40	19.8%
7	Pearl City	181	172	53	24.88%
8	Mililani	178	175	39	20%
9	Kailua	137	137	27	18.75%
10	Kahului	129	124	21	15.11%
11	Kapolei	125	125	27	20%
12	Los Angeles	108	108	22	19.3%
13	Waimalu	96	96	18	17.82%
14	Wahiawa	80	78	26	29.21%
15	Hawaiian Paradise Park	72	72	11	15.28%
16	Kihei	72	72	7	9.21%
17	Kalaheo	68	63	19	26.03%
18	Lihue	67	67	13	17.57%
19	Nanakuli	66	66	7	10.14%
20	Kailua-Kona	63	62	11	15.71%
21	Koloa	63	61	12	16%
22	San Diego	56	56	5	8.77%
23	Wailuku	55	54	13	22.03%
24	Kapaa	53	53	9	15.79%
25	Makakilo	53	52	11	20.75%
26	Seattle	53	51	6	10.91%
27	Kalaoa	52	51	13	23.64%
28	Waimea	51	51	8	15.09%
29	Waianae	50	50	12	24%



	City → +	↓ Users	New users	Engaged sessions	Engagement rate	
		7,454	7,477	1,485	18.28%	
		100% of total	100% of total	100% of total	Avg 0%	
1	Honolulu	3,052	3,032	637	19.38%	
2	(not set)	461	456	67	13.37%	
3	Hilo	238	235	48	18.75%	
4	Waipahu	219	218	34	14.41%	
5	Ewa Beach	198	195	42	20.1%	
6	Kaneohe	189	189	40	19.8%	
7	Pearl City	181	172	53	24.88%	
8	Mililani	178	175	39	20%	
9	Kailua	137	137	27	18.75%	
10	Kahului	129	124	21	15.11%	



NEXT STEPS

- Sustainability
- Ads are evergreen, may be reused
- Data from initial campaign can optimize next campaign
- Investment in social listening software may improve awareness monitoring

MAHALO

Hawai'i Heals Together



REFERENCES

American Psychological Association. (2023, November). Culturally Informed Trauma and Grief Recovery Toolkit.


Bor, J., Venkataramani, A. S., Williams, D. R., & Tsai, A. C. (2018). Police killings and their spillover effects on the mental health of Black Americans: A population-based, quasi-experimental study. The Lancet, 392(10144), 302-310. https://doi.org/10.1016/s0140-6736(18)31130-9

Cocker, F., & Joss, N. (2016). Compassion Fatigue among Healthcare, Emergency and Community Service Workers: A Systematic Review. International journal of environmental research and public health, 13(6), 618. https://doi.org/10.3390/ijerph13060618

Holman, E. A., Garfin, D. R., Lubens, P., & Silver, R. C. (2019). Media exposure to collective trauma, mental health, and functioning: Does it matter what you see? Clinical Psychological Science, 8(1), 111-124. https://doi.org/10.1177/2167702619858300

Pearlman, L. A., & Mac Ian, P. S. (1995). Vicarious traumatization: An empirical study of the effects of trauma work on trauma therapists. Professional Psychology: Research and Practice, 26(6), 558–565. https://doi.org/10.1037/0735-7028.26.6.558

Preliminary after-action report: 2023 Maui wildfire. U.S. Fire Administration. (2024, February 8). https://www.usfa.fema.gov/blog/preliminary-after-action-report-2023-maui-wildfire/#:~:text=The%20disaster&text=8%2C%202023%2C%20wind%2Ddriven,than%20100%20lives%20were%20lost



REFERENCES

Ruben, J., Maunakea, A., Bonham, C., & Bond-Smith, D. (2024). (rep.). Maui Wildfire Exposure Study: Community Health, Wellbeing, and Resilience. Retrieved August 26, 2024, from https://uhero.hawaii.edu/maui-wildfire-exposure-study-community-health-wellbeing-and-resilience/.

Secondary Traumatic Stress. The National Child Traumatic Stress Network. (2018, October 22). https://www.nctsn.org/trauma-informed-care/secondary-traumatic-stress

Thompson, R. R., Garfin, D. R., Holman, E. A., & Silver, R. C. (2017). Distress, worry, and functioning following a global health crisis: A national study of Americans' responses to ebola. Clinical Psychological Science, 5(3), 513–521. https://doi.org/10.1177/2167702617692030

Thompson, R. R., Jones, N. M., Holman, E. A., & Silver, R. C. (2019). Media exposure to mass violence events can fuel a cycle of distress. Science Advances, 5(4). https://doi.org/10.1126/sciadv.aav3502

U.S. Department of Health and Human Services. (2024, May). Post-traumatic stress disorder. National Institute of Mental Health. https://www.nimh.nih.gov/health/topics/post-traumatic-stress-disorder-ptsd

Vicarious Traumatization (VT). (n.d.). APA Dictionary of Psychology. Retrieved August 26, 2024, from https://dictionary.apa.org/vicarious-traumatization.

