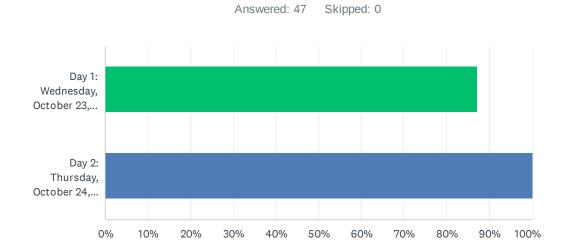
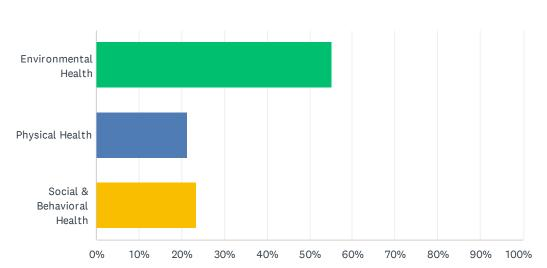
Q1 On which day(s) will you be attending this conference?



ANSWER CHOICES	RESPONSES	
Day 1: Wednesday, October 23, 2024	87.23%	41
Day 2: Thursday, October 24, 2024	100.00%	47
Total Respondents: 47		

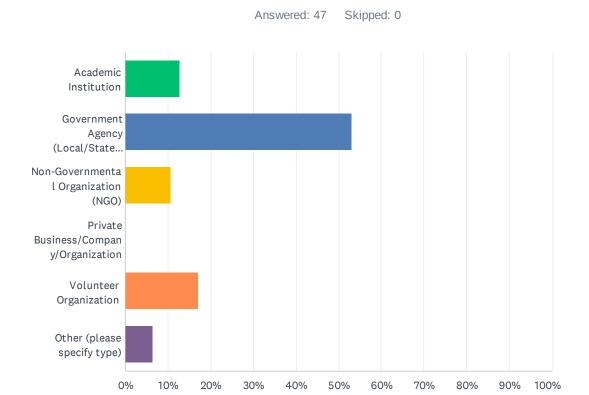
Q2 Please select your track.

Answered: 47 Skipped: 0



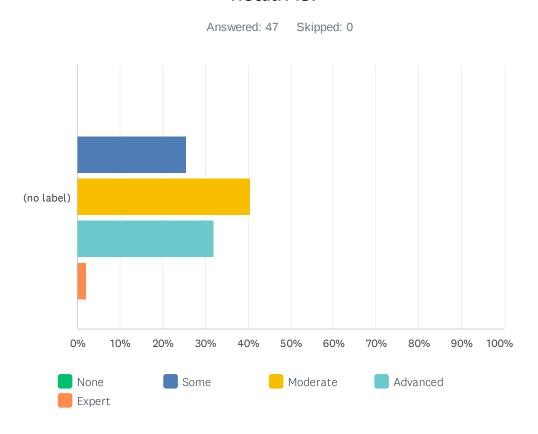
ANSWER CHOICES	RESPONSES	
Environmental Health	55.32%	26
Physical Health	21.28%	10
Social & Behavioral Health	23.40%	11
TOTAL		47

Q3 Please indicate the type of organization with which you are affiliated.



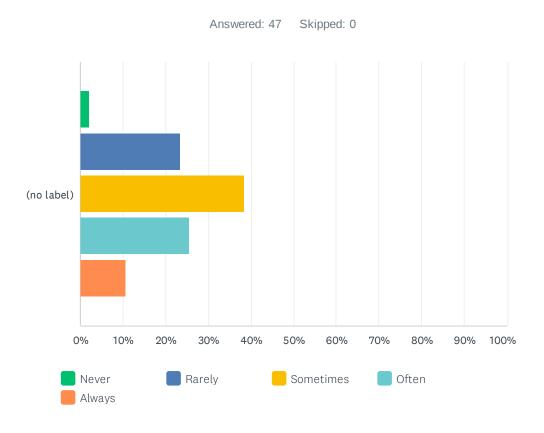
ANSWER CHOICES	RESPONSES	
Academic Institution	12.77%	6
Government Agency (Local/State/Federal)	53.19%	25
Non-Governmental Organization (NGO)	10.64%	5
Private Business/Company/Organization	0.00%	0
Volunteer Organization	17.02%	8
Other (please specify type)	6.38%	3
TOTAL		47

Q4 My current level of knowledge about climate change and its impacts on health is:



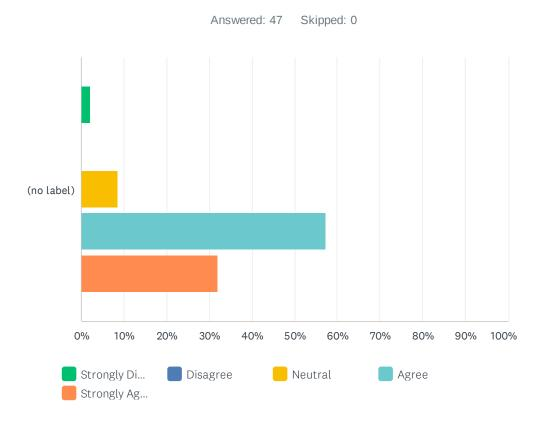
	NONE	SOME	MODERATE	ADVANCED	EXPERT	TOTAL	WEIGHTED AVERAGE
(no label)	0.00%	25.53% 12	40.43% 19	31.91% 15	2.13% 1	47	3.11

Q5 My work involves finding solutions to mitigate climate change effects on health.



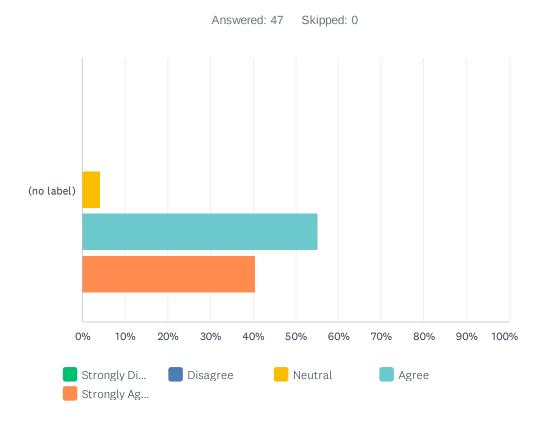
	NEVER	RARELY	SOMETIMES	OFTEN	ALWAYS	TOTAL	WEIGHTED AVERAGE
(no label)	2.13%	23.40% 11	38.30% 18	25.53% 12	10.64% 5	47	3.19

Q6 I expect to apply what I learn at this conference to the work I do.



	STRONGLY DISAGREE		DISAGREE	NEUTRAL	AGREE	STRONGLY AGREE	TOTAL	WEIGHTED AVERAGE	
(no label)		2.13% 1	0.00%	8.51% 4	57.45% 27	31.91% 15	47		4.17

Q7 Attending this conference will help me build and/or strengthen connections in order to address climate change and health.



	STRONGLY DISAGREE		DISAGREE	NEUTRAL	AGREE	STRONGLY AGREE	TOTAL	WEIGHTED AVERAGE	
(no		0.00%	0.00%	4.26%	55.32%	40.43%			
label)		0	0	2	26	19	47	4	4.36

Q8 Additional questions or comments?

Answered: 8 Skipped: 39