
EBT at Farmers' Markets on Kauai E.B.T. = Eat Better Today

HERE

BUY YOUR

- Bev Brody, CPT
- Physical Activity and Nutrition Summit
- May 24, 2013

EBT at Farmers' Markets Overview



- SNAP recipients can buy locally grown, healthy produce and food items at farmers' markets.
- Sites include Kapa'a, Koloa, Lihue, and Hanapepe Sunshine Markets, KCC Farmers' Market, Kukui Grove Monday Market, and Kapaa Restore Market.
- 2 for 1 incentive program currently being offered at all markets.

How Did It Start?

- Kauai Independent Food Bank received USDA grant of \$53,500 to implement EBT at farmers markets.
- CPPW obesity prevention funds awarded to Kauai.
- Partnership formed between GFK, Kauai Independent Food Bank, Office of Economic Development and Kauai Community College.
- GFK Access to Healthy Foods Task Force became forum for planning, resource sharing, and implementation strategies.



1. SNAP consumer presents EBT card to EBT Market Manager.





2. EBT card is swiped through wireless point of service machine.



3. Wooden tokens are given to SNAP consumer for transaction amount.



4. Tokens used at certified EBT Vendor booths.



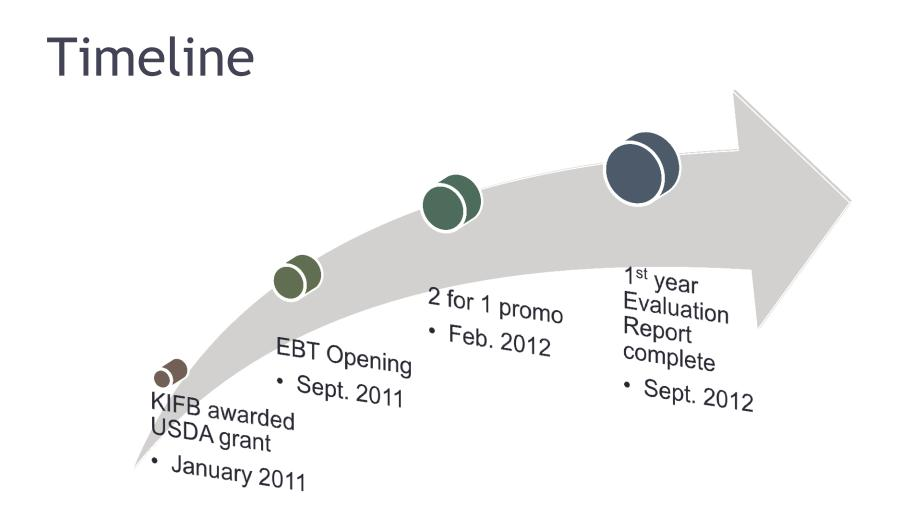
5. At the end of the market, vendors redeem tokens with EBT Market Manager.



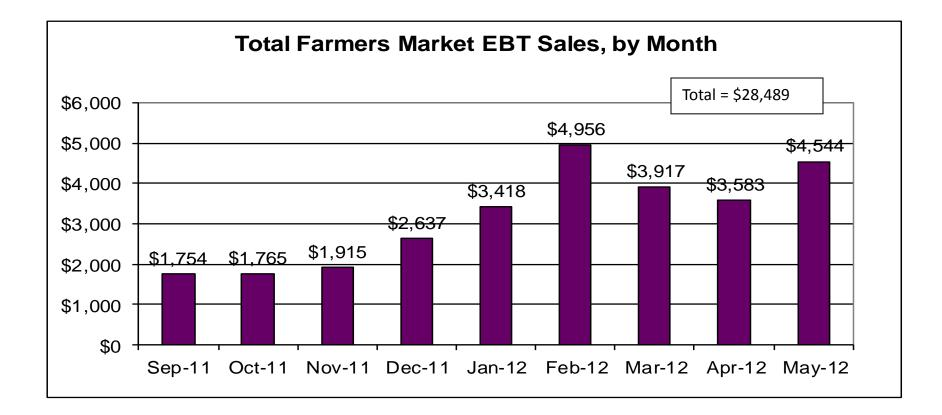
6. SNAP consumers can use tokens at any market throughout the week, and can buy tokens at KIFB.







Sept. 2011 to May 2012 Data



Matching Bucks Data

The sales for EBT and matching bucks (MB) are detailed below for each market.

	КСС		Koloa		Lihue		Караа	
Month	EBT	MB	EBT	MB	EBT	MB	EBT	MB
Sept	\$446		\$20		\$211		\$1,077	
Oct	\$635		\$ 0		\$60		\$1,070	
Nov	\$645		\$60		\$152		\$1,058	
Dec	\$962		\$40		\$175		\$1,460	
Jan	\$1,521		\$80		\$202		\$1,615	
Feb	\$2,478	\$425	\$55	\$20	\$268	\$67	\$2,155	\$509
March	\$1,741	\$410	\$10	\$ 5	\$43	\$33	\$2,123	\$443
April	\$1,822	\$385	\$265	\$30	\$62	\$50	\$1,434	\$394
May	\$2,206	\$800	\$189	\$85	\$101	\$71	\$2,048	\$1,345
Total Mkt Sales	\$12,456	\$2,020	\$719	\$140	\$1,274	\$221	\$14,040	\$2,691

Average EBT Transaction

Across all four markets, the average EBT transaction was \$21, with a minimum of \$1 and a maximum of \$200. The average varied by market as seen below. The KCC market has the highest average sales.

Market	Average EBT sale
KCC	\$23
Koloa	\$22
Lihue	\$16
Kapaa	\$20

Sept. 2011 to May 2012 Data

- Total # of EBT users = 471
- Average EBT transaction per person = \$21
- Total combined market sales = \$33,561
- 32% were first time farmers market users
- 54% became repeat users
- Total vendors participating approximately 90

Top 10 List: Tips on starting EBT at your Farmers' Market

- 1. Begin USDA EBT vendor application early and expect a 3 6 month wait.
- 2. Be aware of "ownership" issue in USDA application.
- 3. Establish early connections with stakeholders, farmers market manager, farmers and vendors.
- 4. Assess farmers market's capacity to operate and commit to EBT program.

Top 10 List: Tips on starting EBT at your Farmers Market

- 5. Research the demographics of the farmers market and SNAP population in that area.
- 6. Develop partnerships and seek out resource sharing opportunities.
- 7. Include funds for incentive program, staffing, marketing, and transaction fees in program budget.

Top 10 List: Tips on starting EBT at your Farmers Market

on Fridays at the Vidinha Stadium parking lot from 3 to 5 p.m. and the Kaua'i Community Market on Saturdays at Kaua'l Community Col-

Figueira said in addition to the

lege from 9:30 a.m. to 1 p.m.

8. Create a strong sustainability, marketing, and evaluation plan.



chats with another vendor waiting for his token exchange Saturday at the Kaua'i Community Market at Kaua'i Community College.

accept EBT tokens. However, she said, tokens must be purchased at one of the market locations dur-

Independent Food Bank, which through Friday from 8 a.m. to 4

The roadside vendors include will be open for EBT sales Monday Kaua'i Plantation Quail, with EBT purchases available at the Kapata

Quail offers fresh and pickled quail eggs from a tent in the parking lot

Top 10 List: Tips on starting EBT at your Farmers Market

- 9. Allow ample time for vendor recruitment, education, and certification process.
- 10. Evaluate vendor and customer satisfaction.



A quick look at Kauai's EBT program



Looking Ahead

- Expansion of EBT to more sites.
- Continue to explore sustainability options.
- Promote, promote, promote to SNAP consumers and the community.



Resources

- http://www.fns.usda.gov/SNAP/ebt/fm.htm
- <u>http://www.pps.org/pdf/SNAP_EBT_Book.pdf</u>
- http://www.mass.gov/agr/markets/farmersmar kets/docs/utilizing_ebt.pdf
- <u>http://www.marketumbrella.org/uploads/file/e</u>
 <u>bt_how_to_manual.pdf</u>
- <u>http://www.oregonfarmersmarkets.org/EBT/eb</u>
 <u>t.html</u>
- <u>https://attra.ncat.org/attra-</u> pub/summaries/summary.php?pub=337

Questions?



Thank You!

Contact Information: Bev Brody Director Get Fit Kauai; the Nutrition and Physical Activity Coalition of Kauai County

(808) 212-4765 bbrody1@hawaii.rr.com